

# **MEETINGS IN CATALUNYA.**





### 1. Number of meetings by covid status



48% Virtual

25.5%

**Postponed** 

14.7%

**Hybrid** 

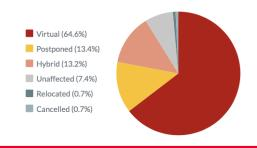
8.8%

**Unaffected** 

# 2. Number of meetings by city.



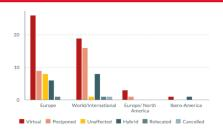
#### 3. Estimated participants by Covid status



#### 4. Number of meetings by size.



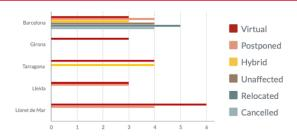
#### 5. Meetings by rotation and covid status



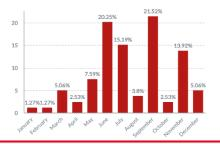
#### **6.** Meetings with Organization based in:



## 7. Length of meetings by city & covid status



## 8. Number of meetings by month



# 9. Number of meetings by venue



Meeting facilities in Hotels (33.33%)
Conference/Exhibition Centre (33.33%)
University (21.22%) Other Venues (12.11%)

# 10. Number of meetings by subject

Medical Sciences	20%
Science	15.7%
Technology	9.6%
Industry	8.7%
Education	5.2%
Social Sciences	4.8%
Commerce	8.7%
Culture & Ideas	4.3%
Economics	4.3%
Other	4.8%